

Technical Support and E-Warranty Certificate www.vevor.com/support

# STOCK POT & ACCESSORY USER MANUAL

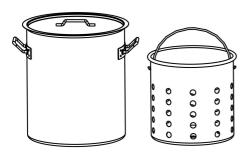
We continue to be committed to provide you tools with competitive price.

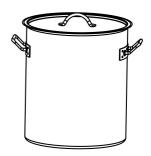
"Save Half", "Half Price" or any other similar expressions used by us only represents an estimate of savings you might benefit from buying certain tools with us compared to the major top brands and doses not necessarily mean to cover all categories of tools offered by us. You are kindly reminded to verify carefully when you are placing an order with us if you are actually saving half in comparison with the top major brand



#### STOCK POT & **ACCESSORY**

Model: SP354003S Model: SP354003D





#### **NEED HELP? CONTACT US!**

Have product questions? Need technical support? Please feel free to contact us:



CustomerService@vevor.com

This is the original instruction, please read all manual instructions carefully before operating. VEVOR reserves a clear interpretation of our user manual. The appearance of the product shall be subject to the product you received. Please forgive us that we won't inform you again if there are any technology or software updates on our product.

#### PRODUCT PARAMETERS

Model	Product Size(LxWxH)	capacity	material
SP354003S	455x380x455mm (17.9"x14.9"x17.9")	42Qt (About 39.7 L)	SUS201
SP354003D	455x380x455mm (17.9"x14.9"x17.9")	42Qt (About 39.7 L)	SUS304

#### **USE PRECAUTIONS**

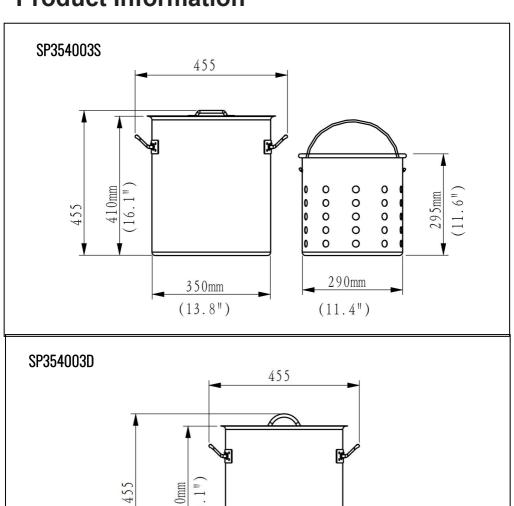
Read and understand this entire manual before operating and servicing this product. Failure to follow these warnings and instructions can cause death, personal injury or damage to valuable property.



- 1. This product is not a toy. Do not allow children to play with this item.
- 2. Use as intended only. Do not stand on the product.
- 3. Make sure the handle is not loose before each use.
- 5. Do not exceed the listed weight capacity.
- 6. The Stock Pot should not be dry boiled without liquid in the bucket.
- 7. Please wear gloves when using to prevent burns

#### SAVE THESE INSTRUCTIONS

## **Product Information**



350mm (13.8")

### **Cleaning And Maintenance**

- -For cleaning, wipe the surface with a damp (not wet) cloth or wipe dry with a clean lint free cotton cloth.
- -Kitchenware detergent cleaning solution or similar cleaning solution can be used to clean the surfaces
- -When not in use, be careful to drain the water inside the soup bucket and wipe the bucket dry

Address: Baoshanqu Shuangchenglu 803long 11hao 1602A-1609shi

Shanghai

Imported to AUS: SIHAO PTY LTD, 1 ROKEVA STREETEASTWOOD NSW

2122 Australia

Imported to USA: VEVOR STORE INC, 9448 RINCHMOND PL #E RANCHO CUCAMONGA, California, 91730 United States of America

EC REP

SHUNSHUN GmbH Römeräcker 9 Z2021,76351 Linkenheim-Hochstetten,Germany Germany

UK REP

Pooledas Group Ltd Unit 5 Albert Edward House, The Pavilions Preston, United Kingdom



Support and E-Warranty Certificate www.vevor.com/support